# Brewers Association 2020 Hop & Brewing Industry Update



# "Yesterday's home runs don't win today's games"

#### – Babe Ruth



### **Objectives**

- Brewing & Hop Industry Updates
- Annual BA Hop Survey Results
- USDA-NASS Hop Stocks Report Analysis
- Federal & International Ag Affairs Update
- BA Grants & Research Support
- Public Hop Research Sensory Update

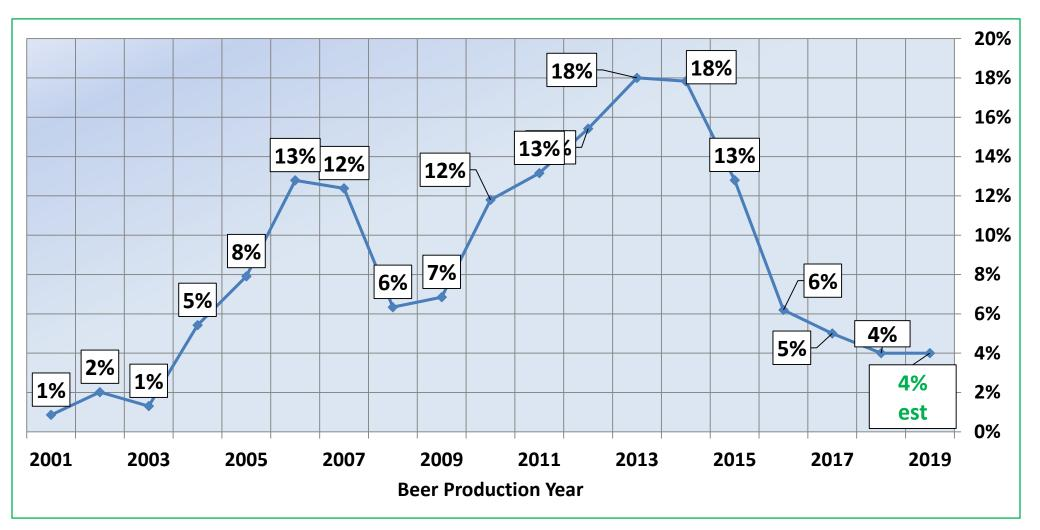


### **2019 Brewing Industry Update**

- Total U.S. beer sales down ~1.5% (through Nov)
- Total number of U.S. breweries tops 8,000 for first time ever (~7,000 one year ago)



#### **US Craft Beer Volume % Change YOY**





#### US Craft Beer Production Volume (MM US BBL)





### 2019 Hop Industry Update

 Ttl U.S. acres increased from 57,468 to 58,930 (+2.5%), an all-time high PACNW acres increased by 1,500 (2.7%)

Non-PACNW acres decreased by 47 from 2433 to 2386 (-1.9%)

- Aroma Acreage proportion remained increased slightly in 2019
- Ttl U.S. production +4.3% to 113.0 MM pounds
- Non-PACNW production -33% (-45% vs CY17) to ~1 MM pounds
- PACNW yield increased from 1943 to 1981 pounds per acre (2%)
- Citra acreage (8,690) increased 36%

Data courtesy USDA-NASS ©2019 and USAHops ©2020



### **2019 Brewers Association Hop Survey**

- Annual Survey in July & August
- 12 Years of Data collected 2008 2019
- Look back to beer production years 2007 2018

•2019 Survey = 2018 Beer Production ~= 2017 Crop Yr

- Based on craft volume as defined
- A SURVEY, so the results shown are NOT totals: "Actual Mileage May Vary"



### **Hop Survey Sponsorship**





#### **Cascade: Underplanted?**



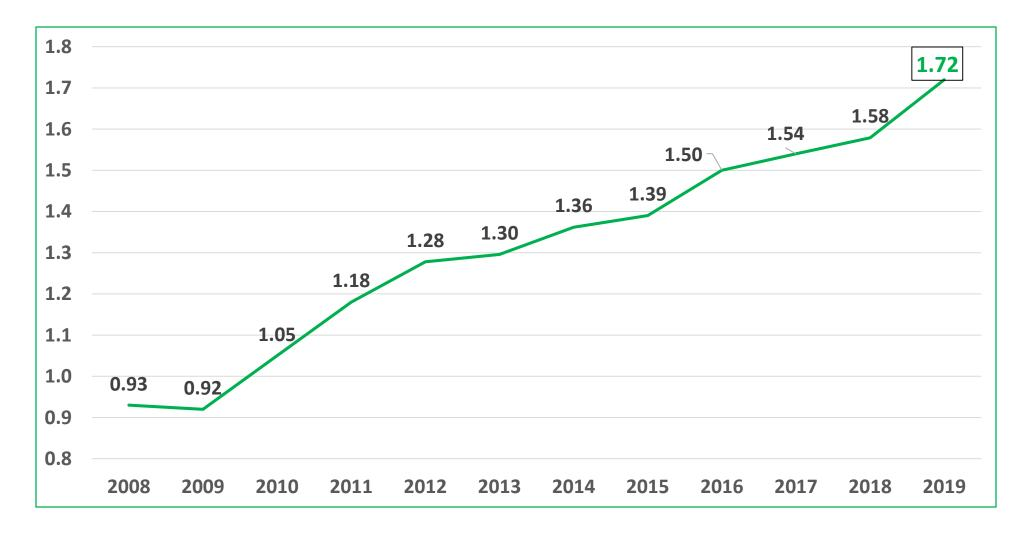


### 2019 Hop Survey Results Summary

- Hop Usage Rate: +2.5% to 1.72 PPB
- Variety Usage increased to an all-time high of 163 varieties
- U.S. craft brewers remain loyal to U.S. varieties at 87% of total pounds
- Shortfalls measured In 2018 in different varieties from 2017
- Galaxy repeats as highest Impact imported variety
- Hop Cost Per Barrel Continues to Increase Sharply
- Proportion of US 2017 crop consumed by craft decreased
- Contracting rates increased sharply after three years of declines

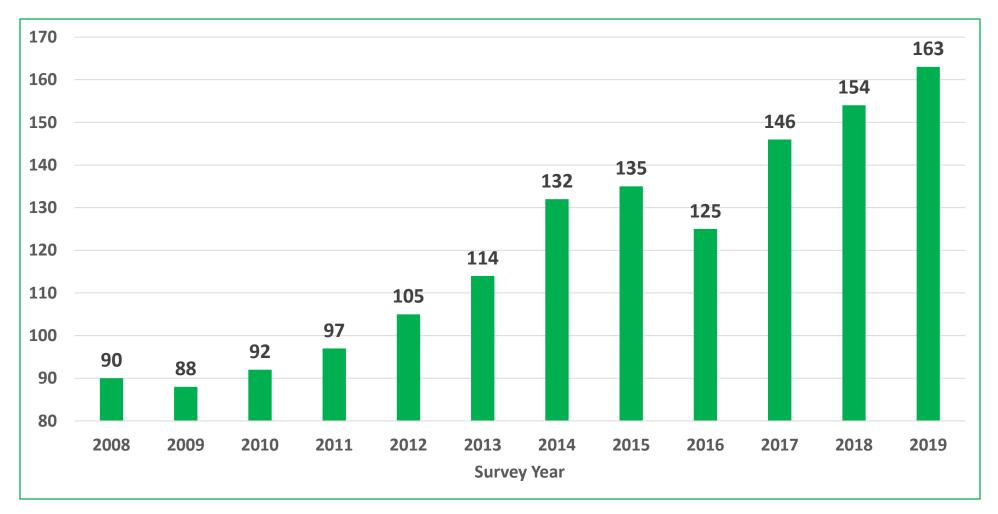


#### **Average Hopping Rate (Pounds per Barrel)**



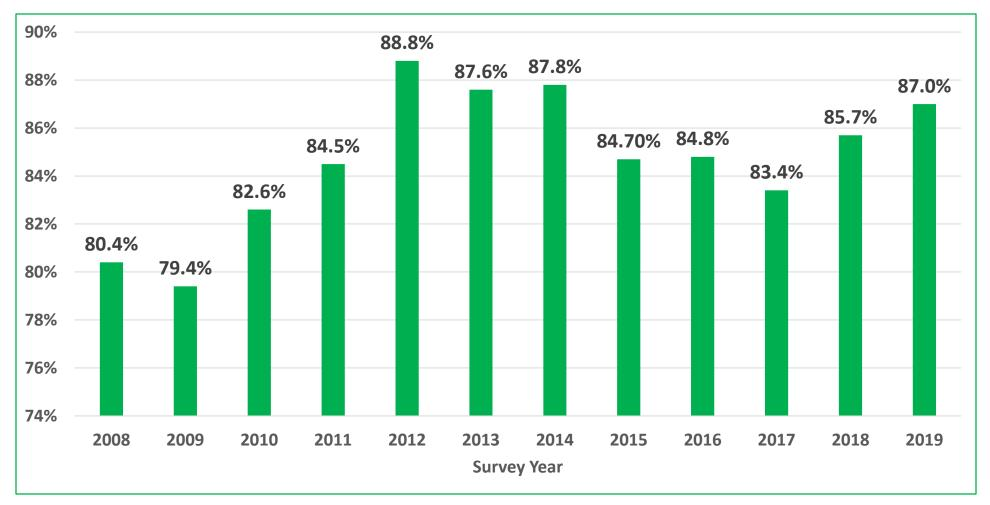


#### **Total Number of Varieties Used**



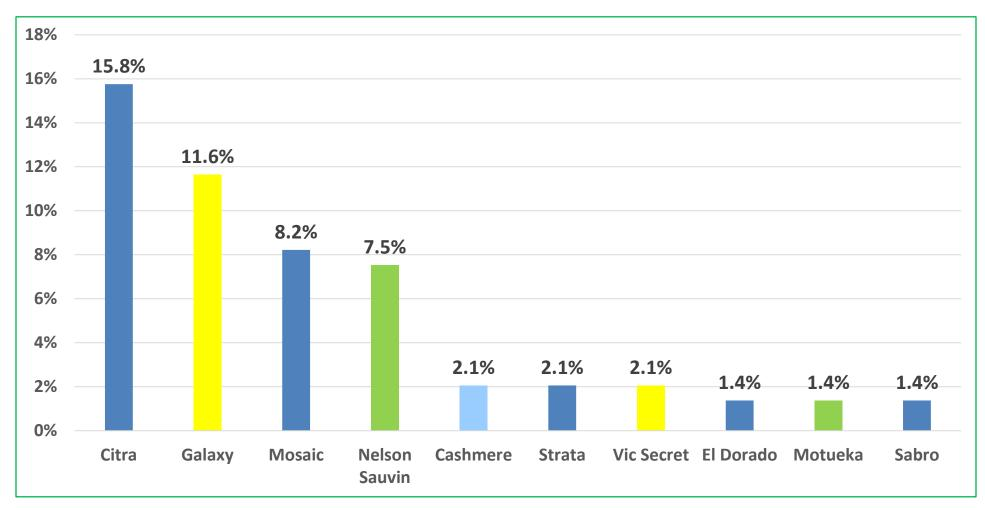


#### Percentage U.S Grown Hops Used



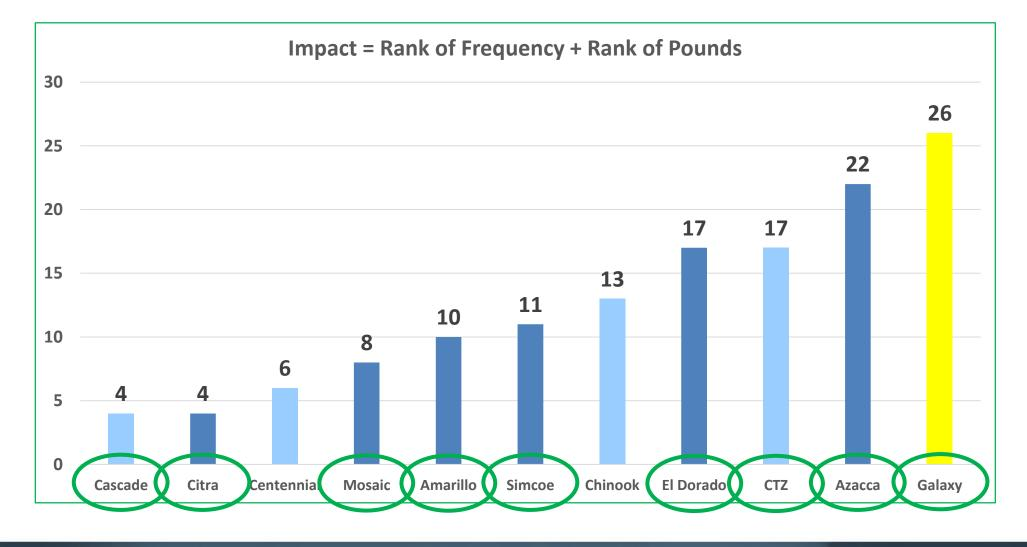


#### **Variety Shortfall**



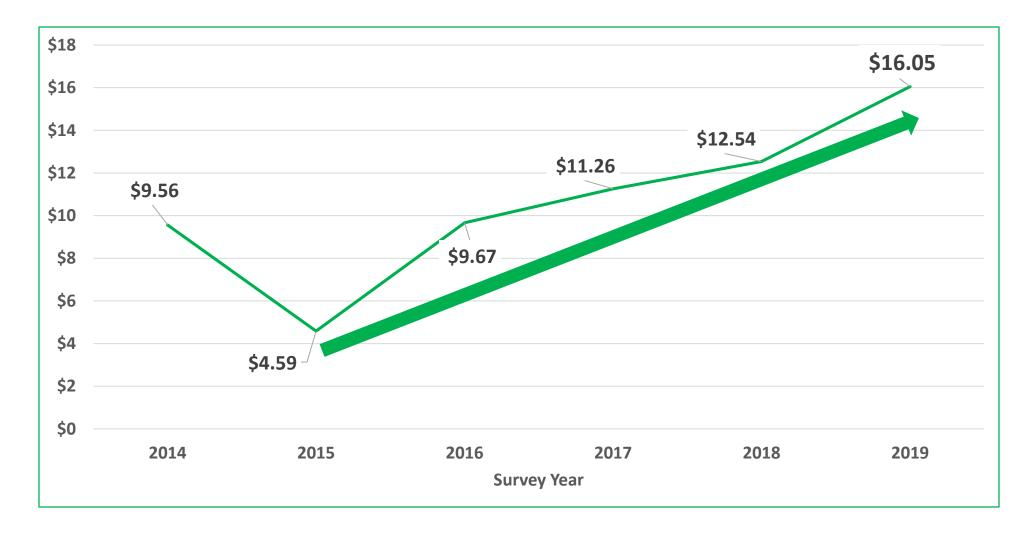


#### **Variety Impact & Thiol Flavor Domination**



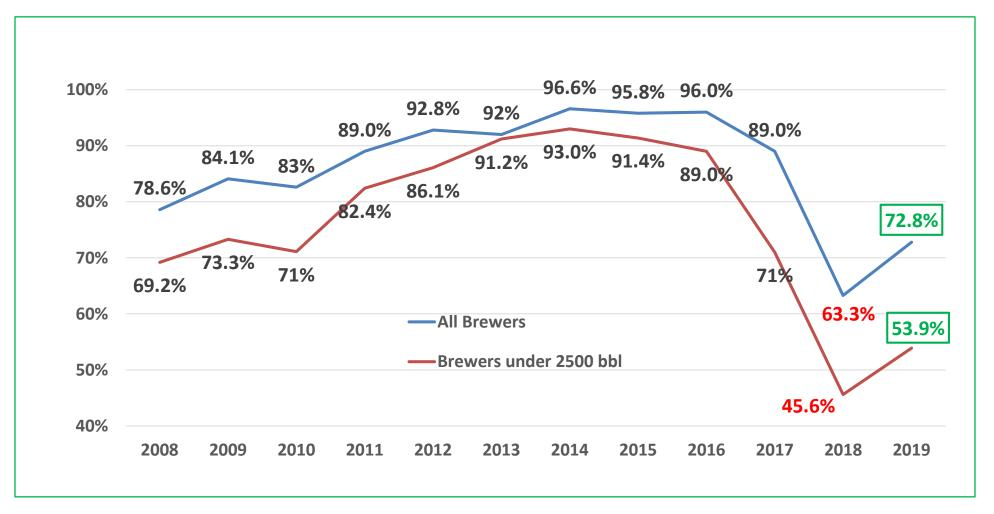


#### Aggregate Hop Cost per Aggregate Barrels Across All Respondents



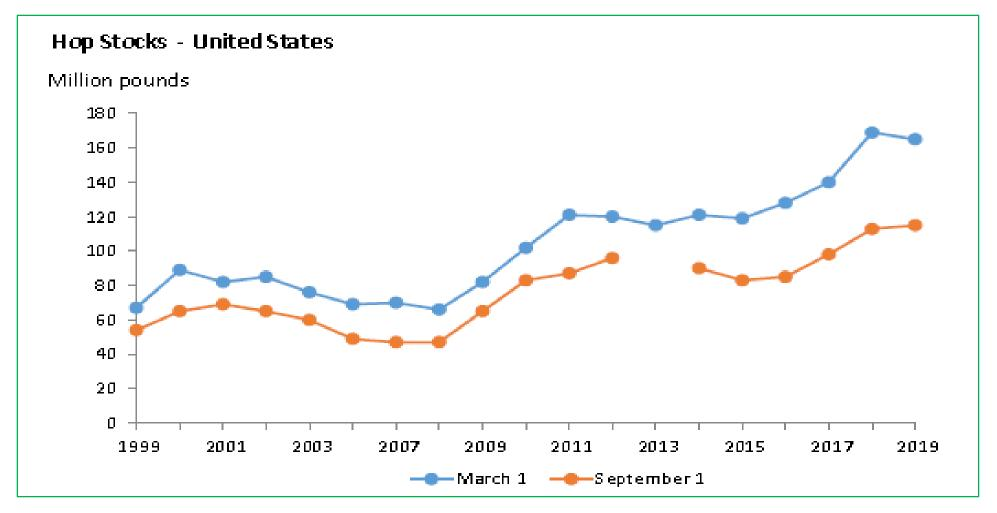


#### **Craft Brewer Contracting**





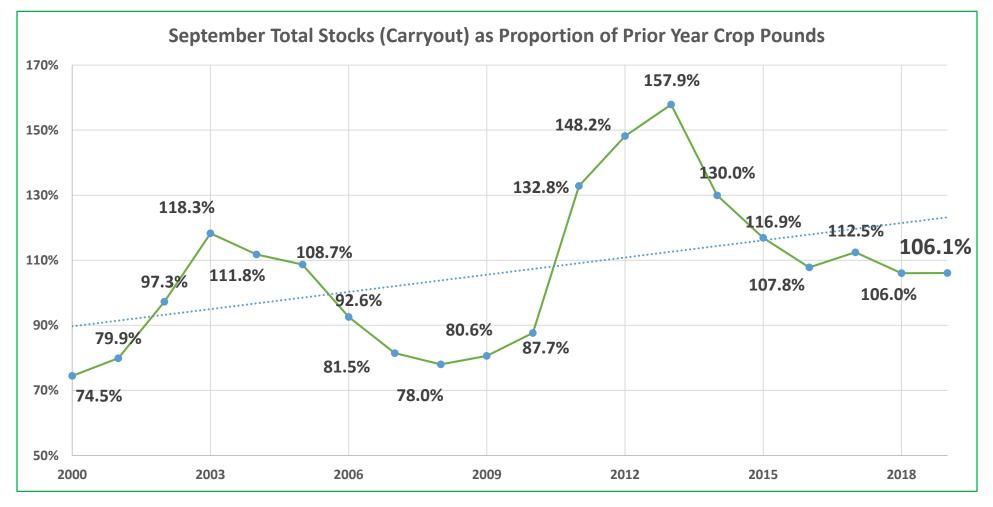
#### **2019 Hop Stocks Analysis**



Source: USDA-NASS 2018 Hop Stocks Report



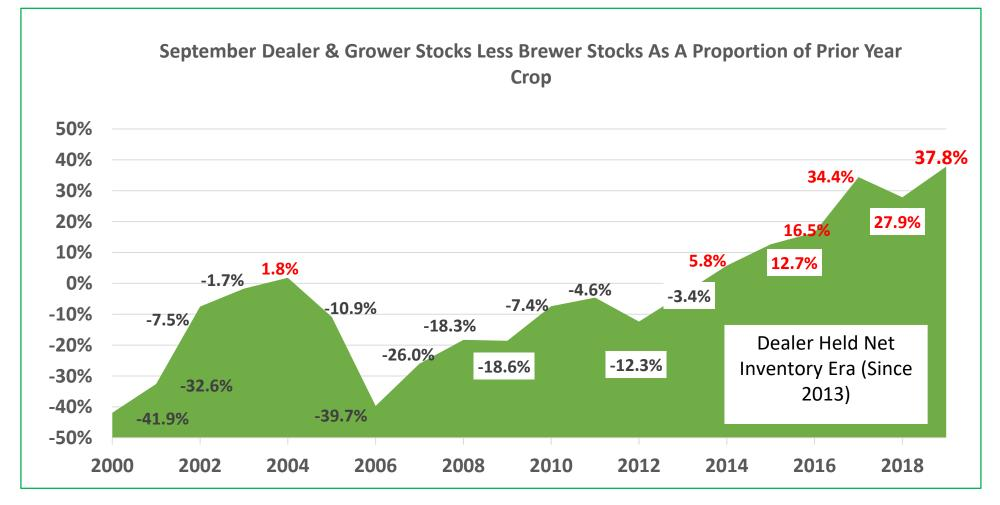
#### **2019 Hop Stocks Analysis**



Data Source: USDA-NASS 2019 Hop Stocks Report



#### **2019 Hop Stocks Analysis**



Data Source: USDA-NASS 2019 Hop Stocks Report



#### **Federal Affairs Outreach 2019**







### **International Ag Policy**





Kindly hosted by Representation of the Free State of Bavaria to the European Union

## **Global Hop Summit**

https://www.deutscher-hopfen.de/de/Presse/Global-Hop-Summit



#### **Principles of Integrated Crop Protection Chemical Control** Chemical Mechanical & **No Chemical Control Fire Pruning Biological & Biotechnical Control** Warning Service **Pest Control, Decision** Forecasting System **Support Economic Thresholds** Inspection Fertilization Irrigation **Promote Beneficials Preventive** Hygiene Measures **Clean Plants** Variety Choice Action **Cover Cropping** Location **Erosion Control**



### **Grants and Research Funding Update**

Years	2015 - 2019
Competitive Research Grants	\$879,589
HGA Sponsorships and Projects	\$26,500
HRC Dues & Growout Funds	\$229,594
USDA Breeding Program	\$687,357
Total Hop Industry Support	\$1,823,040



#### **Best Practices Directory**

Best Practices Directory		
Filter by 3rd Party:		
GLOBALGAP SALE		
Filter by Good Bines:		
GOOD BINES Faad Safety Risk Rasesument Bisk Rasesument Risk R		
Select a State		
CRAZY HORSE HOPS	GOODING FARMS, INC	
Ryan Hammer	Michelle Gooding	
8875 S COUNTY ROAD 925 W	23669 Batt Corner Rd	
KNIGHTSTOWN, IN 46148-9506	Parma, ID 83660	
Phone: 3175014697	Phone: 2082508787	
Email: ryan@crazyhorsehops.com	Email: michelle@goodingfarms.com	
Website: http://www.crazyhorsehops.com	Website: http://www.goodingfarms.com	



### **Public Hop Program Research**



#### Renee Eriksen:

Genetics of

- Drought Tolerance
- Heat Stress






#### Dan Groenendale

#### Angela Randazzo



### **Public Breeding Sensory Update**





# CHEERS!

